Electric Micro Dehumidifier ROSAHL Product Specification

Model : PD2



1. Application

This specification document is applied to model PD2 of Electric Micro Dehumidifier "ROSAHL".

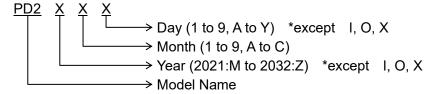
- 2. Outline Drawing No. : RB-RPDX0005 (Refer to page 6) 3. Specifications : ~ 2,000cc 1) Applicable Volume : 2.9 ~ 3.3V DC 2) Element Terminal Voltage 3) Power Consumption : 80mW (at 20 deg C, 60%RH) 4) Weight : 0.9g : -10 ~ 50 deg C 5) Operating Temperature 6) Operating Humidity : 90%RH or less 7) Storage Temperature : -20 ~ 60 deg C : 90%RH or less 8) Storage Humidity : Soldering (Wire diameter : AWG28~26) 9) Connecting Type 10) RoHS Directive : Less than the legal limit of the ten substances 4. Ability and Characteristics 1) Dehumidifying Performance : 84mg/day (at 30 deg C, 60%RH) *at the shipment 2) Rated Current : 50mA or less 3) Inrush Current : 500mA (at 30 deg C, 60%RH) *Reference value
- 5. Life

The dehumidifying performance will reduce during use. (How much it reduces depends on the operating environment and conditions.)

By the specifications of the applied product, the permissible level of the degradation of the Micro Dehumidifier changes, therefore the life is defined as half-life of performance.

Half-life of performance : About 4~6 years *Continuously operation at 18 deg C (Annual average temperature in Japan)

- 6. Indication * Indicated the following items.
 - 1) Model Name
 - 2) Lot Number (Three columns of alphanumeric characters)



- 3) (+)polarity indicator (Concave Mark)
- 7. Delivery Inspection *Tested the following inspection items.
 - 1) Appearance (*)
 - 2) Dehumidifying Performance : Dehumidifying check (100% inspection) Ability measurement (sampling inspection)
 - 3) Indication
 - 4) State of Packaging
 - (*) White substances may be attached on dehumidifying surface.

These are the materials of a membrane attached in the manufacturing process and never affect dehumidifying performance and life.

8. Packaging Specifications

ROSAHL are packed as follows to avoid breakage failure while transport.

1) Packing case

Material : Polypropylene (t = 0.15mm) Maximum capacity : 100 pcs. (10 × 10)

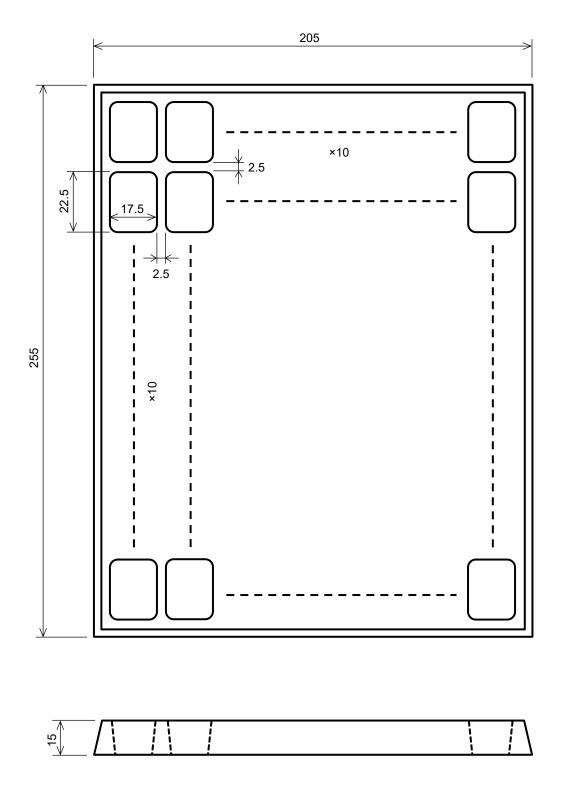
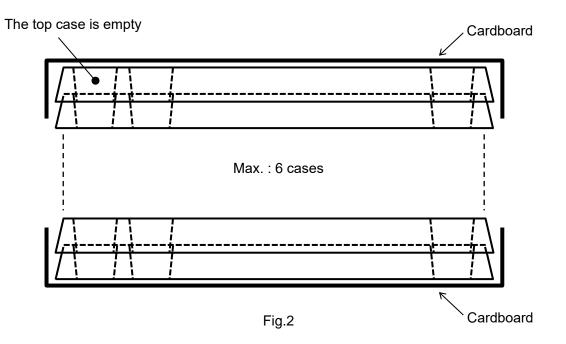
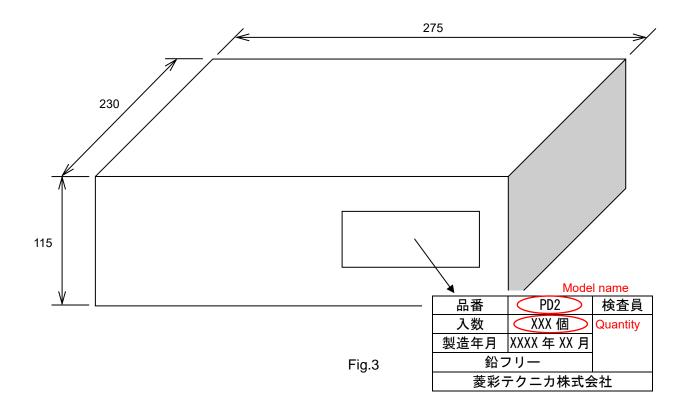


Fig.1 Packing case

2) Packing method

- (1) Put PD2 (Max. : 100 pcs.) in the packing case.
- (2) Pile up 6 cases (the top case is empty), cover top and bottom with the cardboard and fix 2 places with rubber bands. (Refer to Fig.2)
- (3) Encase in a cardboard box and indicate model name and quantity. (Refer to Fig.3)





- 9. Precautions for Use of ROSAHL
 - 1) Attach a protective cover as needed not to touch the dehumidifying / humidifying surface of a membrane with a hand and an object.
 - 2) Confirm the dehumidifying / humidifying surface of a membrane not to get a wrong direction before installation. Attaching ROSAHL by mistake will adversely affect several things in the container.
 - 3) Keep strictly the following about power supply to ROSAHL
 - (1) Do not reverse the polarity. Confirm a polarity indication of ROSAHL. Dehumidification changes to humidification when you get a wrong polarity, which may result in an adverse effect on several things in the container. Furthermore, it causes a chemical reaction in a porous electrode of cathode side and it causes the trouble of ROSAHL.
 - (2) ROSAHL usually has a big rush current when the power is turned on. Therefore, we recommend the following power supply.
 - (3) Use a dedicated power supply for each membrane. When multiple membrane are connected in series or parallel, the trouble of one membrane may cause all other membranes to be disabled.
 - (4) The water vapor go through a membrane of ROSAHL. If you switch off a power supply, outside water vapor is returned into a container and the humidity is restored.

Rated output voltage	3V DC
Rated output current	500mA
Overcurrent protection function * Note	Required
Overvoltage protection function	Required
Output voltage variation	0.1V or less
Ripple noise	0.2V or less
Others	In accordance with the specifications of commercially available power supply

Table 1. Recommended Power Supply Specifications

Note : Use a constant or fold-back current limiting regarding overcurrent protection function. You cannot use the power supply with the Hiccup mode current limiting type, because the voltage more than 2V is necessary for ROSAHL when an overcurrent protection function worked. Also ROSAHL may not work correctly depending on a characteristic of fold-back current limiting.

- 4) A container must be an airtightness container. If a container has low airtightness and moisturepermeable material, the results may not be what you expected.
- 5) Attach ROSAHL in the center of the side surface of a container with a gasket. (Do not attach it on a top or bottom surface.)

If you use a silicon gasket, you need to vulcanize a gasket (200 deg C / 6 hours).

If you do not vulcanize it, it will quickly degrade the performance of ROSAHL.

Note : The silicon gasket assembled in ROSAHL is vulcanized. (conditions : 200 deg C / 6 hours)

- 6) If you use ROSAHL with a gasket that contains an antioxidant, crystal materials may be generated on the surface of a membrane. When you choose a gasket, evaluate it enough.
- 7) Do not use silicon-based sealing materials to improve airtightness of a container.

(Silicon-based sealing materials generate oxime gas and siloxane gas.

As a result, the performance of ROSAHL reduce in a short term.)

Additionally, when using any other sealing materials, ROSAHL must be attached after sealing materials are completely cured. Volatile substances generated during curing affect the performance of ROSAHL. [Recommended products] : modified silicon caulk (Konishi Co., Ltd.)

- 8) Do not expose a moisture discharging side of a membrane to water. When using outdoors, be sure to attach a cover or vent filter to protect a membrane from water or insects.
- 9) Attach a moisture-permeable sheet to a membrane to protect ROSAHL from much dust or oil mists. [Recommended products] : Vent Filter TEMISH S-NTF2131A-S06 (Nitto Denko Corporation)
- 10) Keep the moisture discharging side of a membrane well ventilated.
- 11) Do not use ROSAHL with vapor phase corrosion inhibitor or insect repellent.
- Do not use ROSAHL in a place having high density of organic gas.
- 12) Do not do remodeling. An element may break down.

